

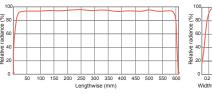
Indirect Line Lights LT Series



Realize both high uniformity and high intensity

Unique optics achieve the twin goals of high uniformity and high Highly precise inspections are enabled, and luminance. application is also possible on high-speed lines. These Lights can be used to replace quartz rod lights with metal halide lamp or fluorescent line light sources.

LT Series uniformity





* Data is for reference only and does not ensure product quality.

Various sizes available

Emitting surface lengths can be ordered in 100 mm increments. Lengths from 100 mm to 1,800 mm make the LT Series suitable for a wide variety of applications.



up to a 1,800 mm

An illumination structure suitable for any working environment

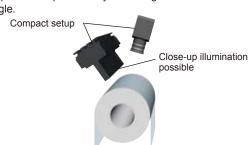
Transparent example

Inspection speed can be improved by narrowing the distance between rollers.



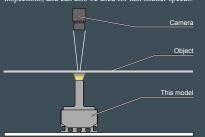
Direct reflection example

Inspection is possible by mounting the camera at a narrow angle.



Illumination structure of LT series

Unique optics achieve the twin goals of high uniformity and high luminance. They enable highly precise inspections, and can also be used for fast shutter speeds.



Examples of Line Light Images

Inspecting Colored Acrylic Panels for Defects

Fish-eye clearly captured

Light used: LT series



Sink marks clearly captured

Light used: LT series



Inspecting Metal Plates for Defects Slight dents accurately captured

Light used: LT series

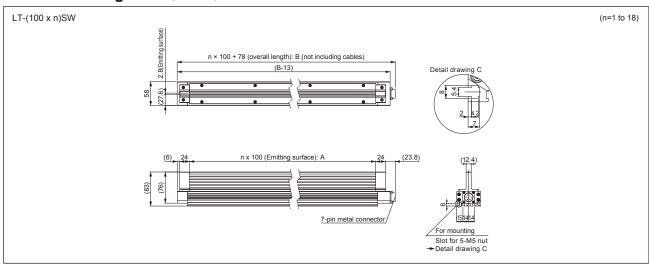


specifications

Direct Number : You can easily access the web page providing information on any desired product by simply entering the 7-digit direct number in the space provided. (Refer to the back cover of this brochure.)

Model	LT- (100x □□□) SW "□□□" is the length of emitting surface. Available in 100 mm increments up to 1,800 mm.						
Input voltage	24V DC						
LED color	White						
Correlated color temperature	10,000K						
Connector	Metal (7-pin and plug)						
Polarity and signal	1, 2, 3: (+) 4, 5, 6: (-) 7: NC						
Cooling method	Natural air cooling						
Operating environment (for indoor use only)	Temperature: 0 to 40°C, Relative humidity: 20 to 85%RH (non-condensing)						
Storage environment	Temperature: -20 to 60°C, Relative humidity: 20 to 85%RH (non-condensing)						
Case material	Aluminum alloy						
Compatible Control Unit	PSB3-30024 Refer to page 79 for details.						

Dimension Diagrams (Unit: mm)



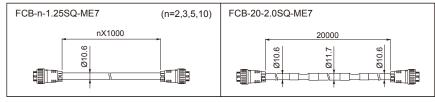
Specifications/Dimensions by Total Illumination Length

-				-			_				
Model	Power consumption(W)	Weight(g)	Dimensions (See Dimension Diagrams.)			Model	Power	\\\aight(a)	Dimensions (See Dimension Diagrams.)		
			n	A(mm)	B(mm)	iviodel	consumption(W)	Weight(g)	n	A(mm)	B(mm)
LT-100SW	15	500	1	100	178	LT-1000SW	142	5,000	10	1,000	1,078
LT-200SW	29	1,000	2	200	278	LT-1100SW	156	5,500	11	1,100	1,178
LT-300SW	43	1,500	3	300	378	LT-1200SW	170	6,000	12	1,200	1,278
LT-400SW	57	2,000	4	400	478	LT-1300SW	184	6,500	13	1,300	1,378
LT-500SW	71	2,500	5	500	578	LT-1400SW	198	7,000	14	1,400	1,478
LT-600SW	85	3,000	6	600	678	LT-1500SW	212	7,500	15	1,500	1,578
LT-700SW	99	3,500	7	700	778	LT-1600SW	226	8,000	16	1,600	1,678
LT-800SW	113	4,000	8	800	878	LT-1700SW	240	8,500	17	1,700	1,778
LT-900SW	128	4,500	9	900	978	LT-1800SW	255	9,000	18	1,800	1,878

LT extension cable

FCB-2-1.25SQ-ME7 - - 2m cable FCB-3-1.25SQ-ME7 - - - 3m cable FCB-5-1.25SQ-ME7 - - - 5m cable FCB-10-1.25SQ-ME7 - - - 10m cable FCB-20-2.0SQ-ME7 - - - - 20m cable

Dimension Diagrams of LT extension cable (Unit: mm)



^{*} The Light Unit must be connected to a PSB3-30024 Control Unit.

Refer to page 79 for Compatible Control Unit.